



## **User Manual**

## **Internet Banking**

# Revolving loan drawdown application form







## **Applications for financing in Internet Banking**

Internet banking allows for sending applications for financing without paper documents. The service lets you conveniently work with the following products:

- > Overdraft facility drawdown request
- **Revolving loan** drawdown request
- Conclusion of security documents for operating finance Offer to pledge / assign receivables
- Instalment loan drawdown request
- **Bank guarantees** draft bank guarantee / application to issue / amend a bank guarantee

#### Creating the application:

After signing in to Internet banking, use the dropdown menu to select the company through which you will make the change.

X Raiffeisen Bank			ALMARA to Business bo	
Ê	Payments	Accounts	Cards	Loans Trade Finance
THE BEST BAI	NK, THANKS TO	YOU!	The best bank custom 2022 t	Content errorst errorst encr-friendly bank 2022
C Accounts	All c	urrencies 🔻	Hic	e Pending items
Account		Accounting balance	Available balance	For signature Documents 2
<b>Běžný firen</b> 117855037	nní účet			Waiting payments 2
		51,72 CZK 1,89 EUR 0,15 USD	51,72 CZK 1,89 EUR 0,15 USD	Shortcuts

Online financing options are available under **Offers and Applications application**, where you select the option of your choice. > New funding

**TIP:** You can also access the tab where you select the specific Application type by clicking the appropriate link under **"Shortcuts"**.



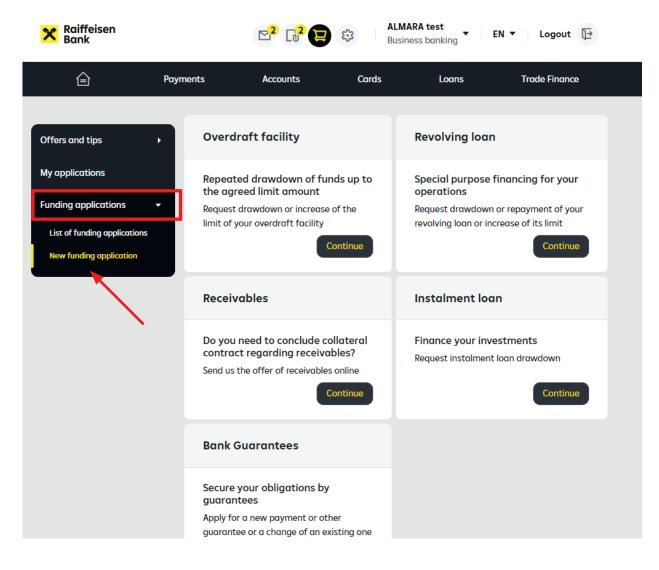


X Raiffeisen Bank		ALMARA test Business bankin	g ▼ EN ▼ Logout D
Payme	ents Accounts	Cards Loo	ins Trade Finance
THE BEST BANK, THAN	NKS TO YOU!	Vita ( ) Martin The best bank 2022 bank 2022	More info
Accounts	All currencies 🔻	Hide	Pending items
Account	Accounting balance	Available balance	For signature Documents 2
Běžný firemní účet 117855037			Waiting payments 2
	51,72 CZK 1,89 EUR 0,15 USD 0,93 CHF	1,89 EUR 0,15 USD	Shortcuts
	0,93 CHF	0,93 CHP	New payment
Show graph			List of outgoing payments
	List of all accounts		All statements
			Upload document
🍄 Loans		<u>Hide</u>	Uploaded documents
There are no items for this selection	on.		New financing application
-			Financing applications overview

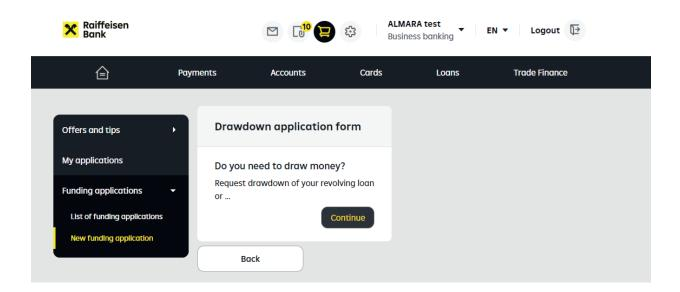








Now, according to the selected product (Revolving loan), click **"Continue"** to display the following tile: **Drawdown application form**.







### Drawdown application form:



Fill in all the items displayed and marked with an asterisk \*. Leaving blanks prevents proceeding to the next step. Required fields will be highlighted.

2

displays help for the particular field.

#### Field details

Application language:	Choose Czech or English as the language of the application
Product:	Pre-filled automatically based on the selected application type
Client:	Pre-filled automatically based on the selected client
Name of credit agreement:	Enter the name of the credit agreement
Credit agreement number:	Enter the number of the credit agreement. The maximum is 30 characters. If the number is too long, type the last 30 characters or as shown in the example.

Example: The agreement number is NDP/00001/NCRAM/01/12345678/ZPPO2. The number is too long and does not fit into the field. Enter the identifiers starting from NCRAM/01/12345678/ZPPO2.

Amount:	Fill in the amount
Interest rate:	Choose from the options according to the agreement, or enter another rate, omit the % symbol when entering the rate.

Example: "PRIBOR + 2". The type of PRIBOR rate according to tenor (such as 1M, 3M) is defined through the selected Interest period.

Interest period:	Choose from the options offered according to the agreement, or another option
Drawdown date:	Enter the drawdown date
Send funds to account:	Enter the account number or choose "Select own account"
Repayment date:	Enter the repayment date according to the agreement
Repayment account:	Enter the account number or choose "Select own account"





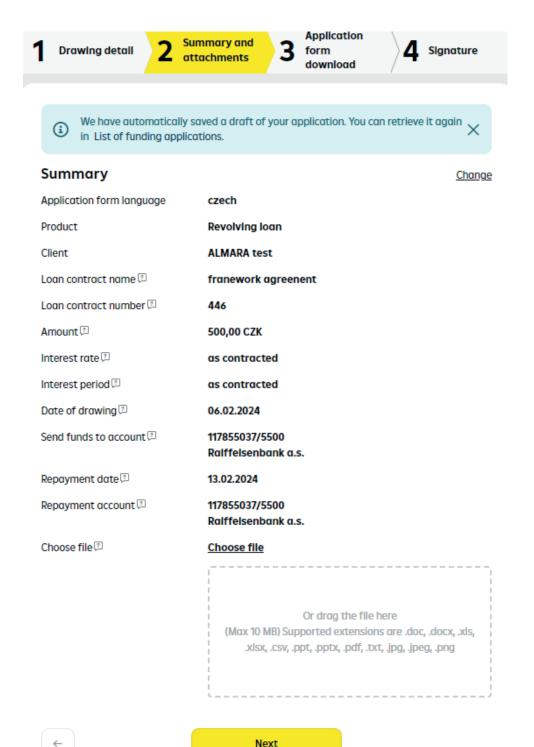
X Raiffeisen Bank		ALMARA test Business banking	EN 🔻 Logout 🕞
Poyn	ients Accounts	Cards Loans	Trade Finance
< <u>Back to Funding applications</u>			
	aquest mmary and tachments 3 Application form download	<b>4</b> Signature	DO YOU HAVE A QUESTION? CALL
Application form language*	czech 🔻		412440000
Product*	Revolving loan		
Client* Loan contract name* 🝸	ALMARA test framework agreement		
Loan contract number* 🝸	446		
Amount* 🕐	500	о сzк 🔻	
Interest rate* 🕅	as contracted 🔻		
Interest period*	as contracted 🔹		
Date of drawing*	27.09.2023		
Send funds to account*	Běžný firemní účet 117855037 <u>or Type account number manually</u>		
Repayment date* 🗓	21.09.2023		
Repayment account* 🝸	Běžný firemní účet 117855037 or Type account number manually		
	Next		
	or Leave and save application		



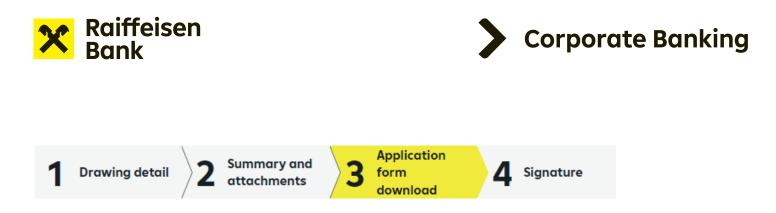


Completing all required fields and clicking **"Next"** moves you to the next step. Check the entered information and upload any required attachments by clicking **"Choose file"** or using the drag and drop feature. Most often, attachments include a list of receivables for financing or a proof of the financed inventory.

**TIP:** Open applications are continuously saved and can be retrieved under **"List of funding applications"**.



or Leave and save application



At the third step, the application is ready for download as a PDF.

< Back to F	unding applic	ations					
Revolving	ı loan drav	wdowi	n request				
<b>1</b> Dray	wing detail	angle2	Summary and attachments	<b>3</b>	Application form download	4	Signature
٤	We have auto in List of fun			f your ap	oplication. You can I	retrieve	e it again X
You can	check the cor	ntent of	request via click or	n field D	raft of Request.		
<u>Applicat</u>	ion form draf	<u>'t</u>					
~			N	ext			





#### **ATTENTION:** After moving to the next step you will be unable to edit the application. Thus, please check the information provided in the downloaded file.

Click the **Draft application** icon to open the PDF document, which creates the actual original of the Drawdown request. The document in the application must be signed in accordance with the <u>Electronic signature</u> manual.

Once signed, the document must be saved to your disk. The file name must remain as generated by your Internet banking. You must not change the file name. If the name is changed, the application cannot be approved.

**TIP:** Applications may be submitted by a specially authorized person, other than the one signing the actual original copy in PDF. Thus, the statutory representative or top manager does not have to be signed in to Internet banking. He or she may receive the PDF by e-mail or through another company process and sign it off-line.

Raiffeisenbank recognizes electronic signatures from **První certifikační autorita a.s.** or **PostSignum** from the **Czech Post** – for details, see the <u>Electronic signature</u> manual.

**ATTENTION:** If you do not have a digital signing certificate, you need to print the application to sign it by hand and scan it. Then, attach the scanned document at the fourth step of the application. The signed document can be attached using the drag and drop or browse feature. The original copy of the signed application must be sent to the Bank by mail or courier within 21 days.

You can also sign with RB key in accordance with the RB key online financing manual.



At step 4, upload the original of the signed PDF using the **Choose file** or drag and drop feature.





< <u>Ba</u>	<u>ck to Funding appl</u>	<u>ications</u>					
Revo	lving loan dra	wdow	n request				
1	Drawing detail	angle2	Summary and attachments	angle3	Application form download	4	Signature
<b>∠</b> Ar	I confirm that I l		d the draft of requ	uest and	l agree with conten	it of req	juest.
	If everything is a	llright, pl	ease authorize the	e activat	ion with your currer	nt secur	ity method.
				Sign			
		levice is r	not online		🔊 <u>or Leave and sc</u>	<u>ave app</u>	lication

To complete the drawdown request, you need to certify its sending to the bank by clicking **"Sign"**. Once the certification is confirmed, your drawdown request is sent to the bank for processing.

Application has been sent successfully.
List of requests

Sent applications are shown in **"List of funding applications"**. The section also lets you keep track of the current status of your application.





â	Payments	Accounts	Cards	Loans
fers and tips 🔹 🕨	Financing application	forms		
applications				
nding applications 🛛 🚽	All	▼ 7 days	•	≡ Filter
List of funding applications New funding application	Product State Own application note	Amount Loan contract numbe Modified at Created/modified by	r	
	Drawdown application	500,00 CZK	C	yqq
	<b>form</b> Processing	446 <b>06.02.2024</b> Ondřej Žák	N	ote ,
	Limit settings application			
	form Processing	456123 06.02.2024		ote ,
		Ondřej Žák		
	Drawdown application	500,00 CZK	C	yqq
	form Processing	7894 06.02.2024	N	ote ,

#### **TIP:** You can create another Drawdown request from a copy of the previous one.

A copy can be created by opening the **"List of funding applications"** and clicking **"Copy"** next to the relevant application.





### FAQ

#### Why do I have to sign an offer of receivables to pledge first and then a drawdown request?

Because in fact they are two contractual acts – the conclusion of two subcontracts. Both subcontracts – the offer of receivables for pledge or assignment and the drawdown request – must be accepted or electronically signed by the Client and the Bank.

# I cannot fit the number of the security agreement in the box. Will the bank recognize a shortened number?

Yes, it will. The field is limited to 30 characters. Thus, the number must be entered from the end as shown in the example.

<u>Example:</u> The agreement number is NDP/00001/NCRAM/01/12345678/ZPPO2. The number is too long and does not fit into the field. Enter the identifiers starting from NCRAM/01/12345678/ZPPO2.

# I have uploaded a wrong file, I would like to delete it and upload the correct one before sending the Application to the bank.

The current file does not have a delete button. However, you only need to upload another file that automatically overwrites the current one.

#### I have changed the name of the Application when saving, what happens?

You need to go back to the previous step, download the document from Internet banking again, and then work with the newly downloaded document.